

luminaire



The VARI*LITE VLX Wash Luminaire is the next generation of solid-state lighting from the company that started the revolution in automated lighting.

The VLX wash gives you all the benefits of LED technology and the best visual performance characteristics of traditional automated luminaires. VLX offers stunning colors and intensity, multi-year source life and high reliability. Combined with low energy consumption and maintenance costs, the VARI*LITE VLX wash resets the bar for all other LED fixtures.

Seven, replaceable custom 120 watt RGBW LED chipsets provide output that offers three times the efficacy of comparable tungsten sources. The total system provides approximately 14,000 lumens of output, and the 10,000 hour source life of the chip ensures that lamp replacement costs are a thing of the past. 70% lumen intensity maintenance over that time guarantees that the VLX wash will remain powerful and bright well into the future.

Because of the internal beam homogenization system, (patents pending) color mixing is smooth, natural, and free of "color shadowing" effects associated with other LED fixtures. Additionally, the VLX wash offers a dynamic CRI adjustment, a continuously adjustable color temperature white range between approximately 3000 and 9000 Kelvin, and seamless color mixing that all combine to create a single source that behaves like familiar arc or tungsten luminaires without the associated costs and inefficiencies inherent in those systems.

Zoom control is achieved by the use of a patented optical zoom system that offers a zoom range from approximately 23 to 58 degrees. Should a tighter beam be desired, the entire zoom system can be easily removed from the luminaire for a fixed field angle of 22 degrees. Accessory mounting points are included allowing the attachment of additional, aftermarket beam control devices such as an extendible top hat.

All movements are smooth, silent, and accurate under the control of the time-proven Vari-Lite three phase motor system with a full 540 degrees of pan and 270 degrees of tilt control.

The luminaire offers five-pin DMX in and thru connectors and a backlit menu panel for easy installation and operation. Control is achieved through a variety of DMX consoles and output devices. Large, rugged handles insure easy installation, and subdued style and understated lines allow for seamless integration into any lighting rig or stage setting. Pan and tilt transport/service locks and low fixture weight make moving the VLX wash as simple and efficient as it's

Programmable Functions

Intensity Control: Smooth, high resolution dimming control of R, G, B, and W LED's.

Color Mixing System: Seven x 120 watt, replaceable custom RGBW LED chipsets. Each chipset

contains high density red, green, blue, and white LED emitters.

Zoom Optics: Patented optical zoom system with continuously variable field angle from

approximately 23° to 58°. (Zoom module is easily removable for fixed field angle

of 22°.)

Strobe: High speed with multiple strobe effects.

Pan and Tilt: Smooth, time-controlled continuous motion by way of a pair of

three-phase stepper motor systems.

Range: Pan - 540°, Tilt - 270°. **Accuracy:** 0.3° resolution.

Description

Source: Seven x 120 watt, replaceable custom RGBW chipsets.

Color Temp. White: Variable between approximately 3000 and 9000 Kelvin.

CRI: Dynamically adjustable

Manufacturer Rated Life: In excess of 10,000 hours. (at full RGBW)

Output: Approximately 14,000 lumens (white light).

Power Requirements: Standard AC power distribution from 100-240VAC, 50/60Hz. The unit

requires up to 10A depending on the AC supply voltage.

Operational Temperature: -20° to 122°F (-29° to 50°C)
Cooling: Variable forced air cooling.

DMX Control: Completely compatible with a wide variety of DMX512 lighting control

consoles. 23 channels. 5-pin in and thru DMX.

Mounting Position: May be mounted and operated in any orientation.

Spacing: Hangs on 22 inch (55.9 cm) centers.

Weight: 62 lbs. (28 kg.) with included pair of hanging rails.

Ordering Information

Luminaires:

20.9690.0001 VLX Wash Luminaire

20.9690.0001.02 VLX Wash Luminaire, White Paint

Accessories:

22.9620.0194 Safety Cable Assembly

28.8500.0054 USB Luminaire Programming Kit

55.6840.0001 Truss Hook, Mega-Clamp (For round and square pipe.)

55.6841.0001 Truss Hook, Mega-Claw (For 2" round pipe.)



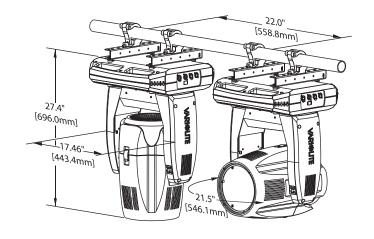
The VLX wash. Only from Vari-Lite. Accelerating LED lighting.

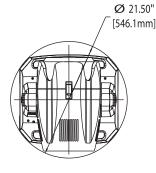
VLX Wash

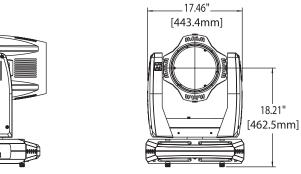
luminaire

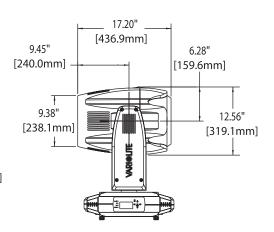
Photometric Data

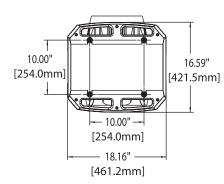
Zoom	LED Mode	Field Angle	Lumens
Narrow	RGBW	230	12200
Wide	RGBW	58º	10900
Without Lens Array	RGBW	22º	13900











Vari-Lite

10911 Petal Street Dallas, TX 75238 1.877.VARILITE

fax: 214.647.8038 www.vari-lite.com





