# CYRANO - 1015BS

#### **GRAND - 2500 W HMI**



Type: Followspot
Source: 2500 W HMI
PSU: Magnetic - hot restrike
Optics: 3° to 8° zoom

DMX-control of motorised dimmer shutter

# For that little bit more!

Cyrano's narrow beam angle is suited to super-long throw distances found in the largest theatres and stadia. Its unique dimmer shutter gives superb dimming and, like the progressive frost filter, can be DMX-controlled for perfect synchronisation.

#### **Features**

- Fully closing iris cassette: removable for fast, easy replacement; protective backplate for extended lifespan
- · Gobo holder: glass and metal gobos
- Ergonomic dimmer control: one-handed dim, pan and tilt
- Smooth dimmer shutter: retains flat beam and colour temperature when dimming
- Remote DMX-control: dMX-control of motorised dimmer shutter and progressive frost effects synchronising remotely with pinpoint accuracy. Control from both local and DMX through 'Master' function
- Progressive frost filter : on flip lever for quick soft-edge beam effect
- Horizontal chopper (optional): for masking control in TV studios and wide stages
- Individually removable colour frame: gels replaced easily while colour cassette remains in place
- Colour changer: 6-way, self-cancelling boomerang colour-changer
- Colour correction (CTO), dark blue dichroic and spare filter frame on flip levers
- Fast-locking focus handle: for quick and easy change of beam size
- Easy focus reference: graduated scale on side of the unit; fast and easy refocusing
- · Adjustable yoke: for optimum overhead positioning
- Easy-to-balance counterweight: steady movement, even at long distances
- Stand: perfectly weighted for maximum stability with smooth rotation for optimum performance. Easy set up; triple safety system for extra security

#### **Optical**

- Safe lamp: no risk of explosion and no protective clothing necessary
- Factory set optical train: travels safely within followspot and requires no time-consuming realignment on arrival. Uniform beam on all followspots of same type
- Quartz condenser lens: for dazzling light output and perfectly even beam
- · Gobo: long distance gobo projection
- Variable zoom optics: sharp focus at every beam angle. Independent control of image size and focus.

#### Construction

- Made in France : fully manufactured in Robert Juliat premises retaining complete control over all aspects of quality
- Separate PSU: compact for easy handling and rapid maintenance
- Cooling: highly efficient multi-zone cooling of lamp house and oversized lamp holder heat-sinks for maximum reliability and durability
- Bodywork: strong sheet metal construction for durability
- Ergonomic wrap-around handle: comfort, safety and practicality from all operating positions
- Moving parts: smooth at all times, even when hot
- Captive knobs and handles: additional security when working at height or in transit
- Easy access to all parts: easy cleaning, re-lamping and maintenance
- Removable assemblies: fast-plug cable connectors and complete component assemblies (mirror, condenser set and lamp house assembly) save maintenance and cleaning time
- Safety: safety switch for secure access to the lamp

ROBERT JULIAT



• Lamp type: Discharge • Power: 2500 W

• Socket: SFa 21 · Hot re-strike: yes

Admissible lamps	Power *	Lumen output	Colour temperature <sup>*</sup>	Life <sup>*</sup>	CRI <sup>-</sup> (min)
HMI 2500W/S XS (Osram)	2 500 W	240 000 lm	6000K	500 h	90

(\*) manufacturer's data

#### **Optics**

#### **Characteristics**

• Type: Zoom • Beam range: 3° to 8°

• Focal length: 393 - 1050 mm

#### Gel filter

· Shape: Circle

• Standard size: 210 mm (8.3 in)

#### Gobo

• Size: В

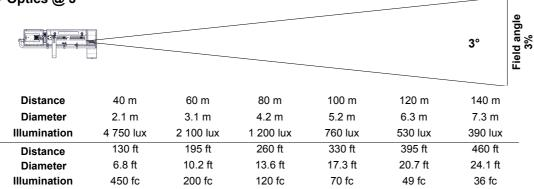
Material: Metal Glass



#### **Photometrics**

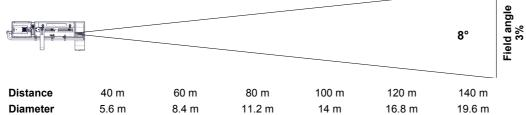
with HMI 2500W/S XS (Osram) source





Beam intensity 7 520 000 cd

· Optics @ 8°



Beam intensity 1 800 000 cd

Distance	40 m	60 m	80 m	100 m	120 m	140 m
Diameter	5.6 m	8.4 m	11.2 m	14 m	16.8 m	19.6 m
Illumination	1 150 lux	510 lux	290 lux	190 lux	130 lux	95 lux
Distance	130 ft	195 ft	260 ft	330 ft	395 ft	460 ft
Diameter	18.2 ft	27.3 ft	36.4 ft	46.2 ft	55.2 ft	64.3 ft
Illumination	110 fc	48 fc	27 fc	17 fc	12 fc	9 fc

### **Remote control**

• Data protocol: USITT DMX512-A

- Data IN connector: 5 pins XLR male
- Data OUT connector 5 pins XLR femelle



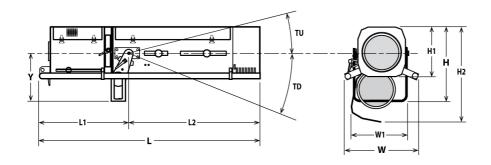


#### • DMX chart:

DIVIX CHAIL.		
Mode 1 (1 channels)	Mode 2 (2 channels)	Mode 3 (3 channels)
Dimmer	Dimmer	Dimmer
	Frost	Frost
		Dimmer master

#### **Dimensions and weight**

#### Unit



Weight: 65 kg (143 lbs)

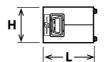
Height	Length	Width	Yoke	Tilt
,	L1= 720 mm (28.3 in)	W= 550 mm (21.7 in) W1= 300 mm (11.8 in)	,	TU= 45° TD= 60°

#### **Shipping**

· Weight: 155 kg (341 lbs)

1.11 m<sup>3</sup> (39.02 ft<sup>3</sup>) • Volume :

#### **PSU**





W= 450 mm (17.7 in) Width: H= 185 mm (7.3 in) Height: L= 345 mm (13.6 in) Length:

31 Kg (68.2 lbs) Weight:

#### Installation

• Minimum distance to illuminated surface: 4.0 m (13.1 ft)

· Operating position:



# Construction

Housing: Steel sheet - Aluminium

· Colour: Black

· Cooling: Low noise fan

• Maximum ambient temperature (Ta): 40°C (104°F) • Maximum case temperature (Tc): 130°C (266°F)

• Total heat dissipation: 10 581 BTU/h Ingress Protection (IP) rating: IP20

#### Warranty

• Fixture: 2 years See General Sales Condition on website

**Approvals** 

#### **Acoustics**

Noise level: < 53,7 dB(A)</li>

PSU housing: Steel sheet - Aluminium

• PSU colour: Black

· PSU cooling: Fans

• PSU maximum ambient temperature (Ta): 40°C (104°F)

• PSU maximum case temperature (Tc): 70°C (158°F)

## **Electrical compatibility**

• 220/230 V - 50 Hz • -220/230 V - 60 Hz • <del>100 V - 50 Hz</del> • 245 V - 50 Hz • 110/120 V - 60 Hz • 100 V - 60 Hz • 208 V - 60 Hz Selector: local switch

#### **Power input**



 Type: attached power cord • Cable: HO7RNF 3G4 • Length: 3 m (9.8 ft)

• Power connector: 32A blue 2P+E 6h IEC60309

(CEE 32)

#### **Power consumption**

Voltage	Frequency	Current	Power	Power factor	
230 V	50 Hz		3100 W		
208 V	60 Hz		3100 W		
245 V	50 Hz		3100 W		

#### **Power Supply Unit**



- PSU: Separate Magnetic PSU
- Lighting unit / PSU cable: Removable cable length: 3 m (9,8 ft) Type: 18G1,5 H07RNF with 16x16A+E Harting Han® connectors
- Maximum distance between lighting unit and PSU: 25 m (82 ft)
- · Control: Local
- Protection: Mains: 25A 2P2D C curve breaker / Electronic: 1A 1P1D C curve breaker / Auxiliary: 6A 2P2D - C curve breaker

pot - 1015BS Cyrano - 3/8° - Magnetic PSU - DMX dimmer control
--

# **Options**

FRO/SMCPV	Heavy duty adjustable yoke equipped with TILT SpotMe sensor (C type)	
FC1015	Flight-case for 2.5K Grand range / GT4000 stand / P.S.U. / accessories - Dim: 2010x600x810mm - Weight: 78 Kg	

### **Accessories**

CCU2	Full closing iris cassette - Ø55mm - Poids: 1.35 Kg  1 included	
PF1011	Ø210 mm metal filter holder  6 included	
SGS	Universal "B" size gobo-holder (metal, glass, frosted glass) - Poids: 0.22 Kg  1 included	
FBM120	Ø120mm blue dichroic filter with holder  1 included	*
FCM120R	Ø120mm 1/2 CTO correction filter (Rosco #3408) with holder  1 included	(*)
VDM1015B	Progressive frosted glass with holder - lower part  1 included	
VDM1015H	Progressive frosted glass with holder - upper part  1 included	
TC1015	Tool case with spare parts - Poids: 2.42 Kg  1 included	man Giant
HMI 2500W/S XS	HMI 2500W/S XS - Osram SFa 21 2500W 500h 6000K lamp	
CCU2SM	Full closing iris cassette with position sensor for SpotMe system - Ø55mm	
GT4000	Tripod stand with safety chain - SWL: 130 Kg - max. height: 1030 mm - Poids: 7.91 Kg	
GT4000R	Tripod stand with ball head rotation with security chain - SWL: 130 Kg - max. height: 1030 mm - Poids: 10 Kg	
GT4000RSM	Tripod stand with ball head rotation with security chain and SpotMe PAN sensor - SWL: 130 Kg - max. height: 1030 mm	
GT4000S	Tripod stand without safety chain - SWL: 130 Kg - max. height: 1030 mm - Poids: 8.65 Kg	

JPP	Monopod stand for overhead followspot - Poids: 3.6 Kg	
T4000	Followspot mount for Ø50mm pipe (suspension or overhead) - SWL= 100 Kg - Poids: 4.88 Kg	
T4000RSM	Followspot mount with ball head rotation and SpotMe PAN sensor - SWL = 100 Kg - Poids: 8.53 Kg	
FRO/SMCPD	Heavy duty adjustable yoke equipped with TILT SpotMe sensor (C type)	
G56H	Ø56mm horizontal chopper - Poids: 0.2 Kg	
H/1015	Dust cover - Poids: 0.61 Kg	
Kit TELRAD	Telrad followspot sight with raiser and universal mounting kit - Poids: 1.23 Kg	
SDUP	Followspot cue sheet holder with universal mounting kit	
TCSM	SpotMe calibration tool kit	and the second
Maestro	Maestro server for SpotMe - rackable unit: 1U - half 19" - Poids: 1.2 Kg	The Control of the Co
SMS	SpotMe server + 2 sensor cables + flight case	
FC1015/S	Flight-case for 2.5K Grand range / GT4000 stand / P.S.U. / accessories - Poids: 78 Kg	
MLA	Mini yoke (with screws) - Poids: 0.9 Kg	